



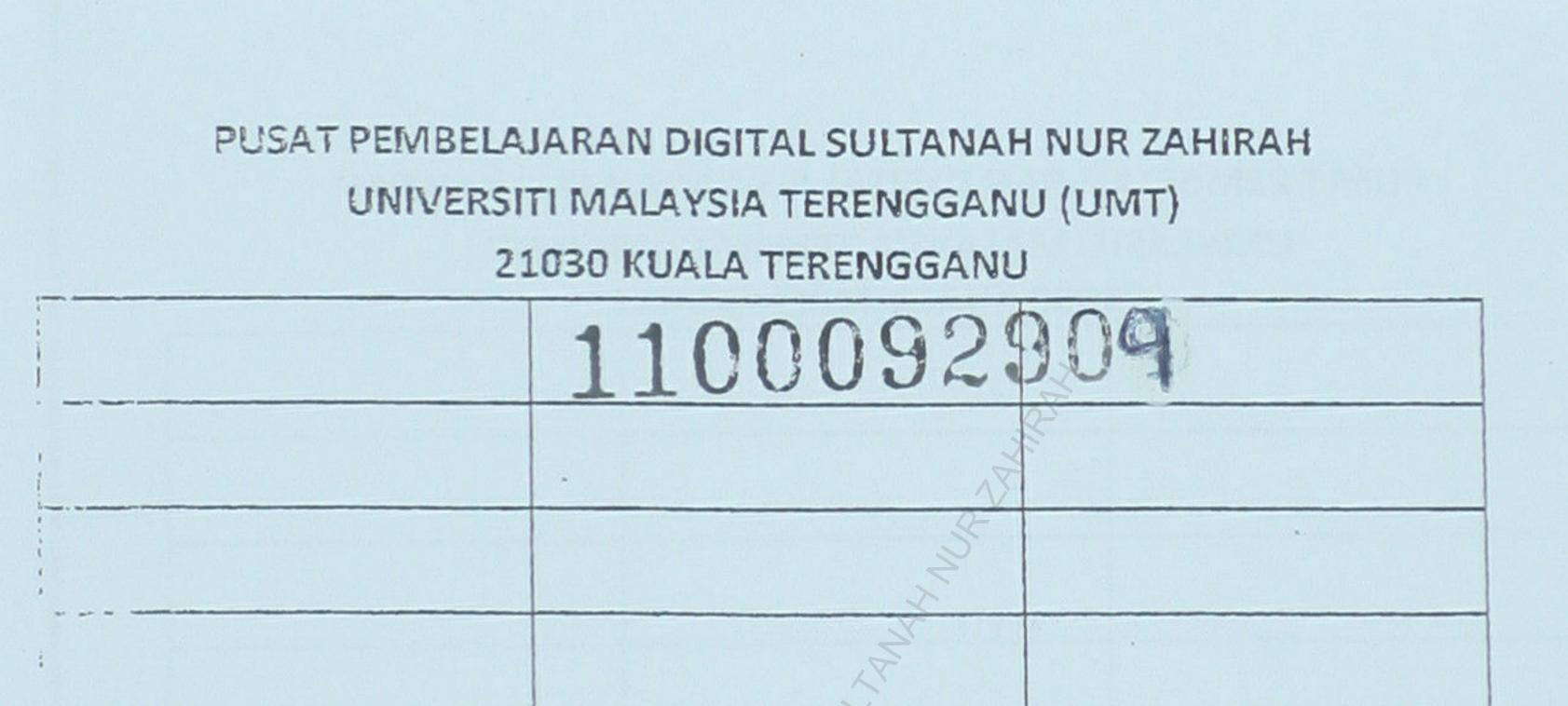
1100092909





1100092909

The impact of elevated carbon dioxide on the stress tolerance of selected vegetable crops / Razifah Mohd Razali.



	·	
	STA S	
	A.	
:		
1		
i	-	
I · ·		Lihat Sebelah
	•	

HAK MILIK

The impact of elevated carbon dioxide on the stress tolerance of selected vegetable crops

Razifah Mohd Razali





Te Whare Wānanga o Otāgo

November 2014

Table of Content

Table of Content	
Abstract	
Acknowledgmentsix	
List of Abbreviationsx	
List of Figuresxi	
List of Tablesxvii	
List of Appendicesxix	
Introduction	
Literature review	
1.1 Climate Change	
1.1.1 What is climate change?	
1.1.2 Impacts of climate change on plant and food production	
1.2 Carbon dioxide (CO ₂)	
1.2.1 Effects of CO ₂ on plants	
1.2.2 CO ₂ and photosynthesis	

1.2.2	CO ₂ and photosynthesis	.6
1.2.3	CO ₂ and crop water use	.9
1.2.4	CO ₂ and crop yield	.9
1.2.5	CO ₂ and weeds, diseases and insect pest	10
1.3 Irr	igation Water	12
1.3.1	Irrigation water quality	12
	Irrigation water quality Water blooms (Cyanobacteria)	
1.3.2		12
1.3.2 1.3.3	Water blooms (Cyanobacteria)	12

1 4 1 Introduction

1.4.1	Introduction	15
1.4.2	Chemical compounds	16
1.4.3	Health benefits	17
1.5 Let	ttuce	18
1.5.1	Introduction	18
1.5.2	Chemical compounds	18
1.5.3	Health benefits	19

•

1.6	Sp	inach	.20
1.6	5.1	Introduction	.20
1.6	5.2	Chemical compounds	.20
1.6	5.3	Health benefits	.21
1.7	Sw	iss chard	.22
1.7	7.1	Introduction	.22
1.7	7.2	Chemical compounds	.22
1.7	7.3	Health benefits	.22
1.8	Bea	ans	.23
1.8	3.1	Introduction	.23
1.8	3.2	Health benefits	.23
1.9	Ox	idative stress	.24
		Reactive oxygen species (ROS) and oxidative stress	
1.9	9.2	Oxidative stress and acclimation mechanisms in plants	.25
1.10	F	Antioxidants	.26
1.1	0.1	Introduction	.26
1.1	0.2	Chemical properties and biosynthesis	.27
1.1	0.3	Antioxidant metabolism	.29
1.1	0.4	Antioxidant enzyme	.30
1.1	0.5	Non-enzymatic antioxidant	.31
1.11	P	Phenolic Compounds	.32
1.1	1.1	Introduction	.32
1.1	1.2	Chemical and physical properties	.32
1.1	1.3	Biosynthesis	.34
1.1	1.4	Function in humans	

1.12	Polyamines	
1.12.1	1 Introduction	
1.12.2	2 Chemical and physical properties	
1.12.3	3 Biosynthesis	
1.12.4	4 Polyamine degradation	
1.12.5	5 Polyamines in stressed plants	40
1.12.6	6 Function in humans	40
	ii	

Effect of elevated carbon dioxide (CO₂) on growth, development, chlorophyll fluorescence and photosynthetic pigments of selected vegetable crops: a preliminary

study	y4	1
2.1	Introduction4	1
2.2	Materials and methods	2
2.2	2.1 Experimental design and growth conditions	2
2.2	2.2 Plant material and seed selection	2
2.2	2.3 Sampling and frozen-technique	2
2.2	2.4 Measurement of chlorophyll <i>a</i> fluorescence	3
2.2	2.5 Measurement of plant height, leaf area, number of leaves, leaf fresh matte	r
(ed	lible part), root fresh matter, shoot dry matter and root dry matter	3
2.2	Leaf pigment measurement	4
2.2	2.7 Statistical analysis	4
2.3	Results4	5
2.3	.1 Effect of elevated CO ₂ on chlorophyll fluorescence	5
2.3	.2 Effect of elevated CO ₂ on photosynthetic pigments	6
2.3	.3 Effect of elevated CO ₂ on plant height	7
	.4 Effect of elevated CO ₂ on total leaf area	
2.3	.5 Effect of elevated CO ₂ on shoot dry matter	9
2.4	Discussion	0
The	influence of elevated CO ₂ on growth and antioxidant metabolism in Lettuce	` ,
Spina	ach and Swiss chard plants exposed to cyanobacterial toxins (Microcystins)5	2
3.1	Introduction	2
3.2	Materials and methods5	6

3.2.2	Microcystin extraction, purification and application	
3.2.3	Plant materials and growth study	
3.2.4	Lipid extraction and analysis	
3.2.5	Glutathione extraction and determination	
3.2.6	Ascorbate extraction and determination	
3.2.7	Extraction and assay of antioxidant enzymes	
3.2.8	Storage and handling of reagents and extracts	
3.2.9	Statistical analysis	

3.3	Results	
3.3.	1 Leaf microcystin concentration	64
3.3.	2 Growth Parameters	
3.3.	3 Oxidative damage to proteins and lipids	
3.3.4	4 Antioxidant metabolism	
3.3.	5 Key trends	

3.4	.1	Microcystins accumulation112
3.4	.2	Plant growth and development
3.4	.3	Cell damage
3.4	.4	Protection by antioxidant metabolism
3.5	Con	clusions and future work
The	effect	t of microcystin induced stress on polyamine metabolism
4.1	Intro	oduction
4.2	Mat	erials and methods
	~	

4.2	2.2	Extraction and assay of enzymes involved in polyamine biosynthesis	3
		ults	
		Polyamines and plants	
4.4	.2	How do polyamines protect plants from stress?15:	5
4.5	Con	nclusions and future work	3
Char	nges	of growth and antioxidant content in response to elevated CO ₂ and viru	S
infec	tion	in the leaves of <i>Phaseolus vulgaris</i> L. cv. Top Crop	4
5.1	Intre	oduction	4

5.2 Ma	aterials and methods168
5.2.1	Experimental design and growth conditions168
5.2.2	Top Crop beans growth168
5.2.3	Purification of RCNMV168
5.2.4	Virus Inoculation
5.2.5	Extraction of virus for determination of viral titre using Enzyme-linked
immun	osorbent assay (ELISA)169
	iv

5.2.6	Virus titre determination using Enzyme-linked immunosorbent assay (ELISA)169		
5.2.7 Virus infection survey			
5.2.8 Measurement of plant height and biomass			
5.2.9 Sampling for antioxidant analyses		70	
5.3 Re	esults1'	71	
5.3.1	Effect of elevate CO_2 for virus infection and plant growth1'	71	
5.3.2	Effect of elevated CO ₂ on virus replication1'	73	

5.3.3	Effect of elevated CO ₂ and virus replication on antioxidant metabolism.	174
5.4 Dis	scussion	187
5.4.1	Plant growth and development	187
5.4.2	Virus infection	187
5.4.3	Cell damage by virus infection	188
5.4.4	Protection by antioxidant metabolism	191
5.5 Co	nclusions and future work	194
Relative	changes in levels of polyamines and activities of their biosynthe	etic and
degradative enzymes in <i>Phaseolus vulgaris</i> L. cv. Top Crop infected with the <i>Red</i>		
degradat	tive enzymes in <i>Phaseolus vulgaris</i> L. cv. Top Crop infected with	the <i>Red</i>
	ecrotic mosaic virus (RCNMV) that was grown at ambient and	
<i>clover ne</i> carbon d	<i>ecrotic mosaic virus</i> (RCNMV) that was grown at ambient and lioxide (CO ₂) levels	elevated
<i>clover ne</i> carbon d	ecrotic mosaic virus (RCNMV) that was grown at ambient and	elevated
<i>clover ne</i> carbon d 6.1 Intr	<i>ecrotic mosaic virus</i> (RCNMV) that was grown at ambient and lioxide (CO ₂) levels	elevated 195
<pre>clover ne carbon d 6.1 Inte 6.2 Ma</pre>	ecrotic mosaic virus (RCNMV) that was grown at ambient and lioxide (CO ₂) levels	elevated 195198
clover ne carbon d 6.1 Intr 6.2 Ma 6.2.1	ecrotic mosaic virus (RCNMV) that was grown at ambient and lioxide (CO ₂) levels	elevated 195 198 198
<i>clover ne</i> carbon d 6.1 Intr 6.2 Ma 6.2.1 6.2.2	ecrotic mosaic virus (RCNMV) that was grown at ambient and lioxide (CO ₂) levels roduction aterials and methods Experimental design and growth conditions	elevated 195 198 198 198
<i>clover ne</i> carbon d 6.1 Intr 6.2 Ma 6.2.1 6.2.2 6.2.3	ecrotic mosaic virus (RCNMV) that was grown at ambient and lioxide (CO ₂) levels	elevated 195 195 198 198 198 198

Extraction and assay of diamine oxidase (DAO) and polyamine oxidase (PAO) 6.2.5 198

6.3	Results	199
-----	---------	-----

- 6.3.1
- 6.3.2
- 6.3.3
- 6.3.4

6.3.5	Activities of polyamines degradative enzymes
6.4 E	Discussion
6.4.1	Polyamine metabolism in plant-virus infection, dealing with carbon dioxide
enric	hment
6.4.2	Polyamines and their role in protecting plants from RCNMV infection219
6.5	Conclusions and future work
Genera	al Discussion (Summary)

V MILITIPAL .	
A second s	

Approach and methodology of the stud	/
--------------------------------------	---

Plant responses to different stresses are highly complex and involve changes at both the cellular and physiological levels. The physiological interaction between carbon dioxide (CO_2) enrichment, biotic and abiotic stressor was studied in crop plants. Metabolic acclimation through the accumulation of protective metabolites is regarded as a basic strategy for protection and survival of plants in stress environments. The aim of this study was to investigate the relations between CO₂ enrichment and stress-inducing microcystins or *Red* clover necrotic mosaic virus (RCNMV) replication on plant growth and physiology. A preliminary study was carried out to investigate the growth and developmental response of selected leafy vegetable crops that were exposed to elevated carbon dioxide (CO_2). Lettuce cvs. Great Lake and Red Fire, spinach, Swiss chard and cabbage were grown under ambient (380 ppm) and elevated (760 ppm) CO_2 concentrations. Elevated CO_2 was positively correlated with increased plant height, number of leaves and total leaf area except in cabbage. However, the photosynthetic pigments for lettuce, Swiss chard and cabbage decreased under elevated CO₂, while the photochemical efficiency of PS II (f_v/f_m) remained unchanged under

elevated CO₂ except in cabbage and Swiss chard.

Microcystin contamination of soil is a widespread environmental problem. A large-scale experiment was conducted to study the mechanisms involved in plant adaptation to microcystin stress under increasing atmospheric CO₂ levels. Selected leafy vegetable species were grown under ambient (380 ppm) and elevated (760 ppm) CO_2 concentrations. Microcystins caused oxidative damage, with increased levels of protein carbonyls and lipid hydroperoxides in microcystin-treated plants. Subsequently a significant increase in antioxidant enzymes (i.e. superoxide dismutase, catalase, glutathione reductase, glutathione peroxidase and ascorbate peroxidase) was observed. A significant increased of total ascorbate was recorded in microcystin-treated plants under elevated CO₂ levels, but the percentage of oxidized ascorbate increased in microcystin-treated plants at both CO₂ levels. The level of total glutathione increased rapidly in microcystin-treated plants under elevated CO₂ levels and the oxidation process increased in microcystin-treated plants. Microcystin treatments drastically influenced the accumulation of polyamine compounds especially in the plants grown at ambient CO₂ levels. It has been suggested that an increased ability to accumulate polyamines represents a plant defence mechanism. Results from this study provide evidence

vii

that microcystins cause oxidative stress and that exposure to microcystins through the irrigation route poses a threat to the yield and quality of leafy vegetables.

The effect of RCNMV on Top Crop beans was also investigated in this study. Following RCNMV inoculation, plants were grown at ambient (380 ppm) and elevated CO_2 (760 ppm) levels. Findings suggest that, CO_2 enrichment could help infected plants to survive under biotic stress (RCNMV infection). It was observed that Top Crop beans grown at elevated CO_2

levels showed increased antioxidant and polyamine metabolisms, accompanied by an increased in virus resistance. The virus titre was reduced as indicated by significantly lower amounts of RCNMV coat protein in plants grown at elevated CO_2 . The combination of elevated CO_2 and RCNMV infections promoted an increase in antioxidant metabolism in Top Crop beans. Polyamine metabolism also increased following RCNMV infection under elevated CO_2 . Therefore, it was suggested that the increase in antioxidant and polyamine levels in plants exposed to elevated CO_2 is associated with stress tolerance to RCNMV infection.

In conclusion, results from this study show that both stressors (biotic and abiotic) have

common defense mechanisms. Since H_2O_2 is one product of stress, the necessity for H_2O_2 detoxification is required for the survival of plants. The results also underline that environmental conditions can have a strong and complex modifying influence on antioxidant and polyamine metabolism. There are metabolic similarities between virus infection and toxin exposure.

viii